

DR-SERIES HIGH-SPEED DOCUMENT SCANNERS



The DR-Series Scanners feature high performance and the advanced technology you expect from Canon, the value market leader.





PRODUCTION SCANNERS

DR-9080C



DR-7080C



DR-6080



DR-5020



| DR-9080C 4 |
|------------|
| DR-7080C5 |
| DR-60806 |
| DR-50207 |





DEPARTMENTAL SCANNERS

DR-3080CII



DR-3060



WORKGROUP SCANNERS

DR-2080C



| 3 |
|---|
| |

DR-3060.....9

DR-2080C10

DR-Series Optional Accessories11

Forget everything you know about conventional production scanners and head straight for the Canon DR-908oC, where high-volume scanning capabilities suddenly have greater reach than ever before.



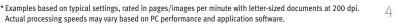


| Type: | Color Production Document Scanner | |
|--------------------------|--|------------|
| Item Number: | 8926A002AB | |
| Document-feeding: | Automatic or Manual | |
| Document Size | | |
| Width: | 2.2" - 12" | |
| Length: | 2.8" – 17" (Up to 39.4" Long Doc. Mode) |) |
| Thickness | | |
| Automatic-feeding: | 0.06mm - 0.15mm | |
| Manual-feeding: | 0.05mm – 0.3mm | |
| Stacker Capacity: | 500 Sheets (LTR) | |
| Grayscale: | 8-bit | |
| Color: | 24-bit | |
| Scanning Element: | Contact Image Sensor (CMOS) | |
| Light Source: | RGB LED x 4 | |
| Scanning Modes: | Simplex/Duplex/Color/Black and White/ Advanced Text Enhancement/Smoothing | |
| Dropout Color: | RGB, User-selectable (front/back/both) | |
| Optical Resolution: | 600 dpi | |
| Output Resolution: | 100/150/200/300/400/600 dpi | |
| Scanning Speeds* | | |
| (LTR Portrait @ 200 dpi) | Simplex Duplex | |
| Black and White: | 90 ppm 180 ipm | |
| Grayscale: | 90 ppm 180 ipm | |
| Color (24-bit): | 55 ppm 95 ipm (with JPEG comp | ression) |
| File Format: | Bundled with Canon CapturePerfect Soft | ware |
| | for Choice of Output File Formats | |
| Interface: | 1 USB 2.0 and 2 SCSI-III | |
| Scanner Drivers: | ISIS®/TWAIN for Windows® 98SE/2000/I Windows NT® 4.0 | Me/XP, |
| Dimensions (H x W x D): | 12.2" x 18.1" x 20.7" | |
| Weight: | Approx. 55 lb. | |
| Power Consumption: | 28W (Max.) | |
| Options: | Imprinter: | 8927A001AA |
| | Endorser ED-600 w/Die Drum 300: | 3650A005AA |
| | Die Drum 300 w/8-digit Dater: | 3650A006AA |
| | Ink Roller, Black: | 6331A001AA |
| | Ink Roller, Red: | 6334A001AA |
| | Ink Roller, Purple: | 6333A001AA |
| | Ink Roller, Green: | 6332A001AA |
| | Mechanical Counter: | 8927A002AA |
| | Bar Code Software Module: | 8927A003AA |
| | Exchange Roller Kit: | 8927A004AA |



- **Color Production Scanner**
- Scans at up to 180 ipm
- Supports Color, Black and White, Grayscale
- 600-dpi Optical Resolution
- 500-sheet Automatic Document Feeder
- USB 2.0 and SCSI-III Connectivity
- MultiStream™ Output Capability







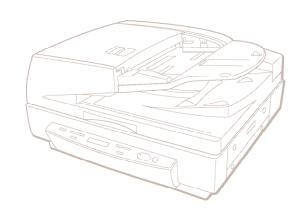






A combination flatbed/sheetfed production scanner, it provides a high-speed solution, even when scanning books or documents too fragile to risk a trip through the feeder.





SPECIFICATIONS

| Type: | Color Universal Flatbed Scanner |
|---------------------------|--|
| Item Number: | 9150A002AB |
| Document-feeding: | Automatic Document Feeder/Flatbed |
| Document Size | |
| ADF (Width): | 5.5" – 12" |
| ADF (Length): | 5" - 17" (Long Doc. Mode: 17" - 24.8" Max., 21.3" @ 600 dpi) |
| Thickness | |
| Automatic-feeding: | 0.06mm - 0.15mm |
| ADF Capacity: | 100 Sheets/13mm or Less |
| Output: | Black and White |
| | Grayscale: 8-bit, 256 Levels |
| | Color: 24-bit |
| | Binary: Error Diffusion, Advanced Text Enhancement |
| Scanning Element: | 3-line CCD |
| Light Source: | Xenon Lamp |
| Scanning Modes: | Simplex/Duplex/Auto/Flatbed |
| Dropout Color: | RGB |
| Optical Resolution: | 600 dpi |
| Scanning Speeds* | |
| (LTR Landscape @ 200 dpi) | Simplex Duplex |
| Black and White: | 70 ppm 36 ipm |
| Grayscale: | 70 ppm 36 ipm |
| Color (24-bit): | 70 ppm 36 ipm |
| Output Resolution: | 100/150/200/240/300/400/600 dpi |
| Interface: | High-speed USB 2.0/SCSI-III |
| Scanner Drivers: | ISIS®/TWAIN Driver |
| Bundled Software: | CapturePerfect 2.3, Job Setup Program |
| Dimensions (H x W x D): | 11.8" x 22.6" x 23.7" |
| Weight: | Approx. 74 lb. |
| Power Requirements: | AC 120/60Hz |
| Power Consumption: | AC 120W (Max.) |
| Options: | Exchange Roller Kit: 9664A002BA |

- High-speed Flatbed or ADF Operation
- Scans Color, Black and White, Grayscale at 70 ppm
- 600-dpi Optical Resolution
- Programmable Control Panel
- USB 2.0 and SCSI-III connectivity
- MultiStream™ Output Capability





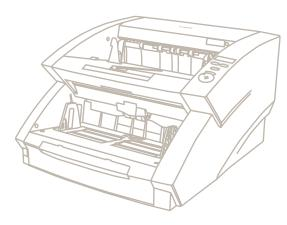


A true, high-speed desktop production scanner, it features many of the most wanted bells and whistles, yet fits comfortably into modest budgets never before able to justify this level of performance.





| JI LCII ICATIC | | |
|--------------------------|---|--------------|
| Type: | Production Document Scanner | |
| Item Number: | 9036A002AB | |
| Document-feeding: | Automatic or Manual | |
| Document Size | | |
| Width: | 2.2" – 12" | |
| Length: | 2.8" – 17" (Up to 39.4" Long Doc. Mode) |) |
| Thickness | | |
| Automatic-feeding: | 0.06mm - 0.15mm | |
| Manual-feeding: | 0.05mm - 0.3mm | |
| Stacker Capacity: | 500 Sheets (LTR) | |
| Grayscale: | 8-bit | |
| Scanning Element: | Contact Image Sensor (CMOS) | |
| Light Source: | RGB LED x 4 | |
| Scanning Modes: | Simplex/Duplex/Black and White/Grays | cale |
| | Advanced Text Enhancement/Smoothing | /MultiStream |
| Dropout Color: | RGB, User-selectable (front/back/both) | |
| Optical Resolution: | 600 dpi | |
| Output Resolution: | 100/150/200/300/400/600 dpi | |
| Scanning Speeds* | · | |
| (LTR Portrait @ 200 dpi) | Simplex Duplex | |
| Black and White: | 60 ppm 120 ipm | |
| Grayscale: | 60 ppm 120 ipm | |
| File Format: | Bundled with Canon CapturePerfect Soft | ware |
| | for Choice of Output File Formats | |
| Interface: | 1 USB 2.0 and 2 SCSI-III | |
| Scanner Drivers: | ISIS®/TWAIN for Windows® 98SE/2000/I | Me/XP, |
| | Windows NT® 4.0 | |
| Dimensions (H x W x D): | 12.2" x 18.1" x 20.7" | |
| Weight: | Approx. 55 lb. | |
| Power Consumption: | 28W (Max.) | |
| Options: | Imprinter: | 8927A001AA |
| | Endorser ED-600 w/Die Drum 300: | 3650A005AA |
| | Die Drum 300 w/8-digit Dater: | 3650A006AA |
| | Ink Roller, Black: | 6331A001AA |
| | Ink Roller, Red: | 6334A001AA |
| | Ink Roller, Purple | 6333A001AA |
| | Ink Roller, Green: | 6332A001AA |
| | Mechanical Counter: | 8927A002AA |
| | Bar Code Software Module | 8927A003AA |
| | Exchange Roller Kit: | 8927A004AA |



- **Production Scanner**
- Scans at up to 120 ipm
- Supports Black and White, Grayscale
- 600-dpi Optical Resolution
- 500-sheet Automatic Document Feeder
- USB 2.0 and SCSI-III Connectivity
- MultiStream™ Output Capability









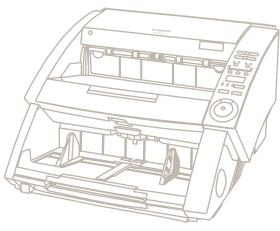


The DR-5020 is an extremely versatile document scanner that delivers high performance and outstanding value.





| 31 LCII ICATION | 3 | |
|---------------------------------|--------------------------------------|----------------|
| Type: | Production Scanner | |
| Item Number: | 3610A002AF | |
| Document-feeding: | Automatic or Manual | |
| Document Size | | |
| Width: | 2-3/16" - 11-11/16" | |
| Length: | 2-3/4" - 17" | |
| Thickness | | |
| Automatic-feeding: | 0.06mm - 0.15mm | |
| Manual-feeding: | 0.06mm - 0.20mm | |
| ADF Capacity: | 500 Sheets (LTR) | |
| Output: | Black and White | |
| Scanning Element: | Contact Image Sensor (CIS) | |
| Light Source: | LED | |
| Scanning Modes: | Simplex/Duplex/Black and White | |
| Optical Resolution: | 300 dpi | |
| Scanning Resolution: | 200/300/400 dpi | |
| High-speed Mode (Interpolated): | 200 x 100 dpi (200 dpi) | |
| | 300 x 150 dpi (300 dpi) | |
| Scanning Speeds* | | |
| (LTR Portrait @ 200 dpi) | Simplex Duplex | |
| Black and White: | 53 ppm 105 ipm | |
| Black and White (High-speed): | 90 ppm 180 ipm | |
| Interface: | SCSI-II | |
| Scanner Drivers: | ISIS®/TWAIN/Canon, for Windows® 95/9 | 98/2000/Me/XP, |
| | Windows NT® 4.0 | |
| Dimensions (H x W x D): | 10.25" x 16.94" x 19.69" | |
| Weight: | Approx. 44 lb. | |
| Power Requirements: | AC 120V/60Hz | |
| Power Consumption: | 120W (Max.) | |
| Options: | Endorser ED-600 w/Die Drum 300: | 3650A005AA |
| | Die Drum 300 w/8-digit Dater: | 3650A006AA |
| | Ink Roller, Black: | 6331A001AA |
| | Ink Roller, Red: | 6334A001AA |
| | Ink Roller, Purple: | 6333A001AA |
| | Ink Roller, Green: | 6332A001AA |
| | Bar Code Decoder: | 3650A003AA |
| | Imprinter: | 3650A004AA |
| | Ink Head for Imprinter: | 3693A001AA |
| | LED Sensor Unit (Red/Black): | 3650A001AA |
| | Exchange Roller Kit | 0042T39601 |
| | | |



- **High-speed Duplex Scanner**
- Scans at up to 105 ipm
- **High-capacity Document Feeder**
- **Dynamic Skew Correction**
- Optional Imprinter, Endorser, and Bar Code Decoder

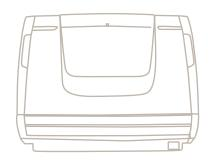






Designed for heavy-duty departmental users with an expanded array of features, including a patented feeding system, duplex color scanning, and dual high-speed USB 2.0/SCSI-III interfaces.





SPECIFICATIONS

| Type: | Color Desktop Scanner | |
|---------------------------------|---------------------------------------|-----|
| Item Number: | 9673A002AA | |
| Document-feeding: | Automatic or Manual | |
| Document Size [†] | | |
| Width: | 2.2" - 10.1" | |
| Length: | 2.8" - 14.3" | |
| Thickness | | |
| Automatic-feeding: | 0.06mm - 0.15mm | |
| Manual-feeding: | 0.06mm - 0.20mm | |
| Grayscale: | 8-bit, 256 levels | |
| Color: | 24-bit | |
| Scanning Element: | Contact Image Sensor | |
| Light Source: | RGB LED | |
| Scanning Modes: | Simplex/Duplex/Color/Black and White/ | |
| | Grayscale/Advanced Text Enhanced | |
| Dropout Color: | RGB | |
| Optical Resolution: | 100 ^{††} /200/300 dpi | |
| High-speed Mode (Interpolated): | 300 x 150 dpi (300 dpi) | |
| Scanning Speeds* | | |
| (LTR Portrait @ 200 dpi) | Simplex Duplex | |
| Black and White: | 32 ipm 64 ipm | 40 |
| Black and White/Grayscale | | - 1 |

86 ipm

64 ipm

20 ipm

Interface: High-speed USB 2.0/SCSI-III ISIS®/TWAIN for Windows® 98/2000/Me/XP, Scanner Drivers: Windows NT® 4.0 **Bundled Software:** Canon CapturePerfect Dimensions (H x W x D): 7.5" x 13.5" x 11" Weight: Approx. 17.8 lb. Power Consumption: 42W (Max.) Options: Endorser ED-500 w/Die Drum B110: 3649A001AB Die Drum B110 w/8-digit Dater: 3654A003AA 6331A001AA Ink Roller, Black: Ink Roller, Red: 6334A001AA Ink Roller, Purple: 6333A001AA Ink Roller, Green: 6332A001AA Exchange Roller Kit for 500K: 6915A001AA Exchange Roller Kit for 1000K: 6915A002AA **Carrying Cases**

100 Sheets (80 g/m², LTR)

43 ipm

32 ipm

10 ipm

- Departmental Color Duplex Scanner
- Scans at up to 86 ipm
- Supports Color, Black and White, Grayscale
- Patented Feeding System
- **Optional Endorser**
- USB 2.0 and SCSI-III Connectivity



Monitor and keyboard not included.

(High-speed):

Grayscale:

Stacker Capacity:

Color (24-bit):





 $^{^{\}dagger}$ Up to 11" x 17" in Folio Mode.

^{††} Color Mode only.


^{*}Examples based on typical settings, rated in images per minute with letter-sized documents at 200 dpi. Actual processing speeds may vary based on PC performance and application software.





With its patented feeding system proven in the most demanding applications, you can be assured that even challenging work is handled consistently with minimal operator intervention.





SPECIFICATIONS

| SPECIFICATION | 3 | |
|---------------------------------|---|------------|
| Type: | Desktop Document Scanner | |
| Item Number: | 6899A002AE | |
| Document-feeding: | Automatic or Manual | |
| Document Size | | |
| Width: | 2.2" - 10.1" | |
| Length: | 2.8" - 14.3" | |
| Thickness | | |
| Automatic-feeding: | 0.06mm - 0.15mm | |
| Manual-feeding: | 0.06mm - 0.20mm | |
| Grayscale: | 8-bit, 256 levels | |
| Scanning Element: | Contact Image Sensor | |
| Light Source: | LED | |
| Scanning Modes: | Simplex/Duplex/Black and White/ | |
| | Text Enhanced | |
| Scanning Resolution: | 200/300 dpi | |
| High-speed Mode (Interpolated): | 300 x 150 dpi (300 dpi) | |
| Scanning Speeds* | | |
| (LTR Portrait @ 200 dpi) | Simplex Duplex | |
| Black and White: | 32 ipm 64 ipm | |
| Black and White (High-speed): | 43 ipm 86 ipm | |
| Grayscale: | 32 ipm 64 ipm | |
| Checks (High-speed): | 131 ipm 262 ipm | |
| Stacker Capacity: | 100 Sheets (80g/m², LTR) | |
| Interface: | SCSI-II | |
| Bundled Software: | Canon CapturePerfect | |
| Scanner Drivers: | ISIS®/TWAIN for Windows® 95/98/2000, Windows NT® 4.0 | /Me/XP, |
| Dimensions (H x W x D): | 7.5" x 13.5" x 11" | |
| Weight: | Approx. 17.8 lb. | |
| Power Consumption: | 42W (Max.) | |
| Options: | Endorser ED-500 w/Die Drum B110: | 3649A001AB |
| | Die Drum B110 w/8-digit Dater: | 3654A003AA |
| | Ink Roller, Black: | 6331A001AA |
| | Ink Roller, Red: | 6334A001AA |
| | Ink Roller, Purple: | 6333A001AA |
| | Ink Roller, Green: | 6332A001AA |
| | Exchange Roller Kit for 500K: | 6915A001AA |
| | Exchange Roller Kit for 1000K: | 6915A002AA |
| | Carrying Cases | |
| | | |

- Departmental Duplex Scanner
- Scans at up to 86 ipm
- Supports Black and White, Grayscale
- **Patented Feeding System**
- Optional Endorser

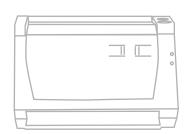






For today's small businesses and distributed scanning applications, the ultra-compact DR-2080C offers a level of high performance that makes it anything but a lightweight.





SPECIFICATIONS

| Type: | Compact Document Scanner | |
|----------------------------|--|--|
| Item Number: | 7862A002D | |
| Document-feeding: | Automatic or Manual | |
| Document Size [†] | | |
| Width: | 2.16" - 8.5" | |
| Length: | 2.75" - 14" | |
| Thickness | | |
| Automatic-feeding: | 0.06mm - 0.15mm | |
| Manual-feeding: | 0.05mm - 0.2mm | |
| Stacker Capacity: | 50 Sheets (LTR) | |
| Scanning Modes: | Black and White | |
| | Grayscale: 8-bit, 256 Levels | |
| | Color: 24-bit | |
| Scanning Element: | Contact Image Sensor (CIS) | |
| Light Source: | RGB LED | |
| Scanning Modes: | Simplex/Duplex/Color/Black and White/Grayscale | |
| Dropout Color: | RGB, User-selectable | |
| Scanning Resolution: | 100/150/200/300/400/600 dpi | |
| Scanning Speeds* | | |
| (LTR Portrait @ 200 dpi/ | | |
| USB 2.0 or SCSI-II) | Simplex Duplex | |
| Black and White: | 20 ppm 40 ipm | |
| Grayscale: | 20 ppm 40 ipm | |
| Color (24-bit): | 7 ppm 14 ipm | |
| Color (High-speed): | 10 ppm (150 dpi) 20 ipm (150 dpi) | |
| Optical Resolution: | 600 dpi | |
| Interface Ports: | USB 2.0 (Cable Included)/SCSI-II | |
| Scanner Drivers: | ISIS®/TWAIN for Windows® 95/98/2000/Me/XP, | |
| | Windows NT® 4.0 | |
| Bundled Software: | Canon CapturePerfect | |
| Dimensions (H x W x D): | 8.25" x 11.7" x 3.89" | |
| Weight: | Approx. 5.5 lb. | |
| Power Requirements: | AC 120V/60Hz | |
| Power Consumption: | 28W (Max.) | |
| Options: | Exchange Roller Kit: 7982A001AA | |

- **Workgroup Duplex Scanner**
- Scans at up to 40 ipm
- Color, Black and White, **Grayscale Scanning**
- Ultra-compact Design
- Dual High-speed USB 2.0 and SCSI-II Interfaces







 $^{^{\}dagger}$ Up to 11" x 17" in Folio Mode.

^{*} Examples based on typical settings, rated in pages/images per minute with letter-sized documents at 200 dpi. $\label{lem:control_processing} \ \text{Speeds may vary based on PC performance and application software.}$





DR-Series Scanners Optional Accessories.







DR-2080C Soft **Carrying Case**

Item Number: 0249V914 Material: SYN 1680 PVC

Dimensions (H x W x D): 9-7/8" x 14" x 4"

Weight: Approx. 2 lb.

DR-3000 Series Soft Carrying Case

Item Number: 0134V880

Material: Bag: PVC Synthetic #1680D Padding: PE Foam Webbing: PVC

Dimensions (H x W x D): 13" x 9" x 14" Weight: Approx. 4 lb.

DR-3000 Series Hard Carrying Case


Item Number: 0134V882

Material: Case: Polyethylene with Aluminum Valence Latches: Powder-coated Stainless Steel Foam: ELE (Ether-like Ester) Foam

Dimensions (H x W x D): 17-7/8" x 14-1/2" x 12"

Weight: Approx. 19 lb.









ED-500 Endorser for DR-3000 Series

Endorsement Position Dial: Adjusts the Endorsement Position Vertically

Endorsement Area: Checks: 1.10" - 2.56" Letter: 1.22" - 10.67"

Stamping Plate * (W x L): 1.18" x 1.57"

Dimensions (H x W x D): 7.20" x 13.39" x 6.06"

Weight: 9.48 lb. (with Power Supply)

Endorser ED-500 w/Die Drum B110: 3649A001AB Die Drum B110 w/8-digit Dater: 3654A003AA Ink Roller, Black: 6331A001AA Ink Roller, Red: 6334A001AA Ink Roller, Purple: 6333A001AA Ink Roller, Green: 6332A001AA

ED-600 Endorser for DR-5020, DR-6080, DR-9080C

Endorsement Position Dial: Adjusts the Endorsement Position Vertically

Endorsement Area: Checks: .94" – 2.72"

Letter: 1.02" - 10.67"

Power: Supplied by Scanner

Stamping Plate * (W x L): 1.18" x 1.57"

Dimensions (H x W x D): 8.46" x 14.17" x 6.14"

Weight: 10.58 lb.

Endorser ED-600 w/Die Drum 300: 3650A005AA Die Drum 300 w/8-digit Dater: 3650A006AA 6331A001AA Ink Roller, Black: Ink Roller, Red: 6334A001AA Ink Roller, Purple: 6333A001AA Ink Roller, Green: 6332A001AA

[▲] Stamping Plate is sold separately.

© 2004 Canon U.S.A., Inc. All rights reserved.

As an ENERGY STAR® Partner, Canon U.S.A., Inc. has determined that these products meet the ENERGY STAR® guidelines for energy efficiency. ENERGY STAR and the ENERGY STAR certification mark are registered U.S. marks. The USB-IF logos are trademarks of Universal Serial Bus Implementers Forum, Inc. MultiStream and ISIS are registered trademarks of Captiva Software Corporation. Windows and Windows NT are registered trademarks of Microsoft Corporation in the United States and/or other countries. Canon and Canon Know How are registered trademarks of Canon Inc. in the United States and may also be registered trademarks in other countries. IMAGEANYWARE is a service mark of Canon U.S.A., Inc. in the United States. All other terms and product names may be trademarks or registered trademarks of their respective owners and are hereby acknowledged.

All specifications are subject to change without notice.



1-800-OK-CANON www.usa.canon.com

Canon U.S.A., Inc.
One Canon Plaza
Lake Success, NY 11042

0047W363

1104-DRFL-40M-LCR









